Jeannie Carmichael Ball & Brunch 2017

1 J32 · 3/4L **HOOPER'S JIG**

Miss Milligan's Miscellany of Scottish Country Dances · Crib: Eric Ferguson's E-cribs · Diagram: Keith Rose's Diagrams

HOOPER'S JIG

1 _x 3

12

 $\langle 3 \rangle \langle 1 \rangle$

Ð

3 2 3

- All clap, 1c cross Rsh and cast off one 1-(2c up) ; 1c+3c RHA
- All clap, 1c cross back Rsh, cast up to 9_ 17-

own place (2c down) ; 1c+2c LHA 1M+3W change places RH 1W+		$\begin{array}{c c} \mathbf{X}_{R} & \mathbf{X}_{R} & \mathbf{X}_{R} & \mathbf{X}_{L} \\ \hline 0 & & & & \\ \end{array} \begin{vmatrix} \mathbf{X}_{R} & \mathbf{X}_{L} \\ \hline & & & & \\ \end{array} \begin{vmatrix} \mathbf{X}_{R} & \mathbf{X}_{L} \\ \hline & & & \\ \end{array} \begin{vmatrix} \mathbf{X}_{R} & \mathbf{X}_{L} \\ \hline & & & \\ \end{array} \end{vmatrix} \begin{vmatrix} \mathbf{X}_{R} & \mathbf{X}_{L} \\ \hline & & & \\ \end{array} \end{vmatrix}$	
change RH, while{2} 1M+3W da Rsh loop ; 1M+3W cross back RH while{2} 1M casts to 2pl (2c up)	ICE a	3C/4C longwise set. I cross back LH, 1W to 2pl	

25- 2c+1c R&L

2 DAVY NICK NACK R32 · 3/4L

Robert M Campbell: The Geneva Park Dances Part 1 (Campbell) · Crib: Eric Ferguson's E-cribs · Diagram: Keith Rose's Diagrams

- 1c+2c+3c cross over RH, set ; repeat 1–
- 1c 1¹/₂ RH turn ; cast off one place, turn 9– LH to finish facing 1cnrs
- 17– 1c change places RH with 1cnrs, set to cnrs; change place RH, turn LH to face 2cnrs

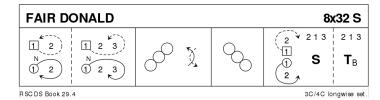
DAVY NICK NACK 8						
123	1 _x 2 _x 3 _x					
X _R S	X R S	$\mathbf{T}_{\mathrm{R1}_{2}^{1}} \stackrel{\frown}{1} \mathbf{T}_{\mathrm{L}}$	$\mathbf{T}_{R^1_2}$ \mathbf{S}^1	$\mathbf{T}_{R_2^1}$ \mathbf{T}_{L}	R	
Robert M Car	obert M Campbell, 1965, Glasgow Assembly 3C/4C longwise set.					

25– 1c change places RH with 2cnrs, set to cnrs; change places RH, cross over LH.

3 **FAIR DONALD** S32 · 3/4L

RSCDS XXIX 4 · Crib: Eric Ferguson's E-cribs · Diagram: Keith Rose's Diagrams

- 1-1c dance NHJ between 2c and cast up to top; dance NHJ between 3c and cast up to 1cnrs (2c up on [7-8])
- Reel4 with 1cnrs, at the end pass Lsh 9– to face 2cnrs
- Reel4 with 2cnrs, finishing between 2c 17– on own side, facing up NHJ
- 25– 1c cast off one | 2c+1c+3c set ; all turn P BH



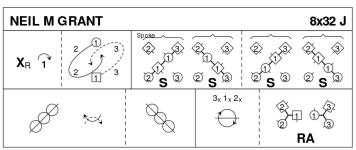
8x32 J

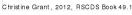
21

4 NEIL M GRANT J32 · 3/4L

Christine Grant: RSCDS XLIX 1 · Crib: Eric Ferguson's E-cribs · Diagram: Keith Rose's Diagrams

- 1-- 1c cross RH | cast off (2c up) ; ½ Fig8 R (round 3cnr) to join with P LH and 1cnrs RH
- **9--** The Spoke: BiL{1}, advance LHJ cclw to next cnr {1} | repeat 3 times, finish facing 1cnr
- 17-- 1c+1cnrs ½ diag Reel4, pass Rsh ; 1c+2cnrs ½ Diag Reel4 (3x,1x,2x)
- **25--** all chase clw half round ; teapots R (2,1,3)



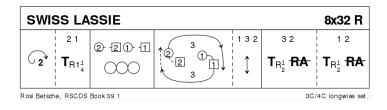


3C/4C longwise set.

5 SWISS LASSIE R32 · 3/4L

Rosi Betsche: RSCDS XXXIX 1 · Crib: Eric Ferguson's E-cribs · Diagram: Keith Rose's Diagrams

- 1- 1c cast off 2 (dance in to begin) (2c+3c up) ; 2c+1c 1¼ turn RH to midline, facing P
- **9–** 2c+1c Reel4 on midline, 2M and 1W end facing opposite side, with P behind
- **17–** 2c & 1c chase clw round 3c to (1,3,2) ; All A&R

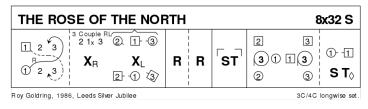


25– 3c+2c turn RH ¹/₂, leading into ¹/₂ RHA, to sidelines ; 1c+2c repeat (2,1,3)

6 THE ROSE OF THE NORTH S32 · 3/4L

Roy Goldring: Silver Jubilee 25 - Leeds Branch · Crib: Eric Ferguson's E-cribs · Diagram: Keith Rose's Diagrams

- **1-4** 1c lead down, cross below 3c and cast up into 2plx (2c up)
- 5-16 2c+1c+3c R&L for 3 couples
- 17– 1c set to and turn corners, to finish BtoB in the centre, 1M facing up, 1W facing down

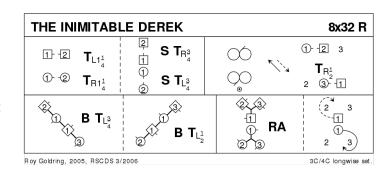


25- 1M+2c & 1W+3c Circle3 L (at end 1c pull Rsh back to face P) ; 1c set, petronella to 2pl

7 THE INIMITABLE DEREK R32 · 3/4L

Roy Goldring: Magazine Dances 2005-2009 · Crib: Eric Ferguson's E-cribs · Diagram: Keith Rose's Diagrams

- 1W+2W & 1M+2M turn 1¼ EH, 1c starting inwards, into line across with 1c BtB in the middle | 1c+2c set; turn with the other hand ¾ (1c starts up) to (2,1,3), 2c facing out
- Opposing Reels3 on the sides, 1c start to the R (1M Rsh to 3M, 1W Rsh to 2W), on [13-14] 1c cross to »2cnr position, on [15-16] 1c turn 2cnr persons (2W and 3M) RH into 2diagonal line



- 17– 1c+2cnrs BiL | 1c turn LH to join 1cnr with RH ; BiL | 1c turn LH to finish side by side in the centre, 1W facing up, 1M down
- 25– 1W+2W+3W & 1M+2M+3M RHA ; 1M+1W dance out the end and cast R into (2,1,3)

8 SWIRLING SNOW S32 · 3/3L

Ruth Taylor (CAN): Martello Tower Book 7 · Crib: MiniCribs · Diagram: Keith Rose's Diagrams

- **1-8** 1s cross RH & cast 1 place, 1s dance down between C3 & cast to 2nd place opposite sides
- **9-16** All 1/2 turn & twirl to change places, all turn RH into allemande hold (2s & 3s face down, 1s face up)
- All dance interlocking Allemandes:
 1s dance normal Allemande ending in 2nd place while 2s+3s Allemande (down) & up to 3rd/1st places. (3)1(2)

R48 · 3/4L

25-32 1s dance 1/2 Fig of 8 up between 3s, all turn 2H 1.1/2 times to own sides to end 3 1 2

9 CADGERS IN THE CANONGATE

Walsh (18C): RSCDS IX 10 · Crib: Eric Ferguson's E-cribs · Diagram: Keith Rose's Diagrams

- 1– 1c Rsh Reels3 on opposite sides, 1M starts across top (Rsh to 2W), 1W crosses down (Lsh to 3M) (to 1x,2,3)
- 9- 1c Rsh Reels3 on own sides, 1W starts across top, 1M crosses down, end in 1pos NHJ (1,2,3)

CADGERS IN THE CANONGATE 8x48 R							8 R	
°	\cap	\$ D	Φ	$\hat{\mathbf{x}}$	ļ	1 2		2 1
\sim	\sim	T.	1	1) 2	1	S RA S LA	$\mathbf{X}_{R} \stackrel{\frown}{1} \mathbf{T}_{L1_{L1}^{1}}$	RL
		S	S	S	S		2	
Walsh, 1748,	Valsh, 1748, RSCDS Book 9.10 3C/4C longwise set.							

- 17– 1c NHJ set to 2W | move round in PdB to face 2M; set to 2M | retire in PdB to 1pl
- 25- 1c+2c set | ½ RHA ; set | ½ LHA to places
- 33- 1c cross RH | cast off one (2c up) ; 1c turn LH 1¹/₂ (to 2,1,3)
- 41- 2c+1c R&L.

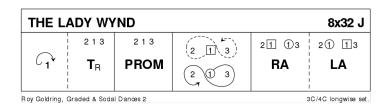
Alternative for [1-8]: 1c ends on own side. See 101 SCD and Manual

10 BREAK

Produced by the SCD Database http://my.strathspey.org/dd/ on 2 June 2017, 17:28

SWIRLING SNOW 3x32 S 3 couple set $3_{x} 1_{x} 2_{x}$ 2 1_x 3 $2_{x} 1 3_{x}$ 1) 3 3,1 $T_{R_2^1}$ X_R 1 12 \mathbf{T}_{R} **T**_{B1}¹ 1 3 3 1 & Twir Circulati to 3x 1 2 Ruth Taylor, 2004, Martello Tower Book 7 3C/3C longwise set

- 11 THE LADY WYND J32 · 3/4L Roy Goldring: Graded and Social Dances 2 - 23 Dances · Crib: Eric Ferguson's E-cribs · Diagram: Keith Rose's Diagrams
 - 1- 1c long cast (2c up) ; all turn RH and face up for
 - **9–** 2c+1c+3c promenade (2,1,3)
 - 17– 1c Fig8 on own side, starting to the R
 - 25– Teapots R and L (RHA with end couple on the R ; LHA with end couple on the L)



2

ΦsΦ

-3

•

8

2 1 x 3

1_x

12 THE SAILOR R32 · 3/4L

RSCDS XXIV 4 · Crib: Eric Ferguson's E-cribs · Diagram: Keith Rose's Diagrams

- 1- 1c cross down RH (2c up) to 2plx and BiL with cnrs ; 1c cast R into lines across | all set
- **9–** All Reels3 across,Rsh to 1cnr, finishing (2,1x,3)
- **17–** 1c lead down | lead to the top ; cross and cast to (2,1,3)
- 25– 2c+1c R&L.

Note: [3-4] is NOT in DTr position.

13 THE CRAVEN STRATHSPEY

Derek Haynes: Carnforth Collection of SC Dances 1 · Crib: Eric Ferguson's E-cribs · Diagram: Keith Rose's Diagrams

S32 · 3/4L

THE SAILOR

2-₍₁₎-3

R SC DS Book 24.4

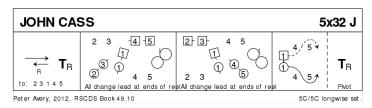
- 1– 1c+2c Poussette
- 9- 1c+2c S&Link ; Circle4 L (2,1,3)
- 17– Reels3 on own side (1c Rsh to 2c), at end 2W loops R into
 25– 20:10 DUA (1M face out far) : 10:20
- 25– 2c+1c RHA (1M face out for) ; 1c+3c LHA

CRAVEN	8x32 S				
1 2	1 2	2 1	\sim	2 1	13
Р	S & LINK	4	$\tilde{\mathbf{Q}}$	RA	LA
erek Haynes, 1991, Carnforth Collection 1 3C/4C longwise s					

14 JOHN CASS J32 · 5/5L

Peter Avery: RSCDS XLIX 10 · Crib: Eric Ferguson's E-cribs · Diagram: Keith Rose's Diagrams

- 1-- 1c lead down (2c+3c up); lead up to 3pl and turn RH to face out on M side giving Rsh to 3M, 1W behind 1M
- **9--** 2M+3M & 1c & 4W+5W diag. Reel3, all cpls lead-change at both ends, 1c finish giving Lsh to 4M, 1W behind 1M



- **17--** 2W+3W & 1c & 4M+5M diag. Reel3, all cpls lead-change at both ends, 1c finish in 3pl facing down NHJ
- 25-- 1c dance between 4c, cast behind 5c (4c+5c up) ; 1c pivot turn with R elbow grip (2,3,4,5,1)

8x32 R

21

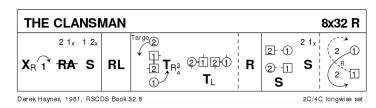
RL

3C/4C longwise set

15 THE CLANSMAN R32 · 2/4L

Derek Haynes: RSCDS XXXII 8 · Crib: Eric Ferguson's E-cribs · Diagram: Keith Rose's Diagrams

- 1- 1c cross RH | cast off (2c up) ; 2c+1c 1/2 RHA | set to P (1,2x)
- **9–** 1c+2c R&L, finish with ³/₄ LH turn into line across, the W in the centre:
- **17–** The Targe (1W+2W turn ³/₄ RH **while** {2} 1M+2M chase ¹/₄ round cclw | 1M+2W & 1W+2M Turn I H : repeat) f



1M+2W & 1W+2M Turn LH ; repeat) finishing on sides (2,1x)

25- 2c facing 1c set | all set to P; 1c lead up, cross and cast to 2pl (2,1)

16 DELVINE SIDE S32 · 3/4L

William (18C) Campbell: RSCDS II 9 · Crib: Eric Ferguson's E-cribs · Diagram: Keith Rose's Diagrams

- 1- 1c+2c set | cross Rsh (no hands) ; repeat
- 9– 1c down the middle and up, 2c step in
- **17–** 1c+2c Allemande, finish facing 1cnr
- **25–** 1c turn 1cnr BH, pass Rsh, turn 2cnr BH, cross Rsh to (2,1,3)

DELVINE SIDE 8x32 S				
1 2 1 2 1 2 1 2		12		
$\begin{array}{c c} \mathbf{S} & \uparrow \downarrow \uparrow \downarrow \\ \hline 0 & 2 \\ \end{array} \begin{array}{c} \mathbf{S} & \uparrow \downarrow \uparrow \downarrow \\ \hline 1 & 2 \\ \end{array}$	\Rightarrow	Α	T _B ∕∽∢	ΤΒ
William Campbell, 1790, RSCDS Book 2.9			3C/40	C longwise set

Note: older instructions tell 1c to turn once LH on 23-24; the current (revised) instructions leave that unspecified.

17 FUGAL FERGUS J48 · 3/4L

Hugh Foss: Magazine Dances 2005-2009 · Crib: Eric Ferguson's E-cribs · Diagram: Keith Rose's Diagrams

This dance is a fugue; the M copy the W 8 bars later.

1W+2W+3W dance:

- 1- Across the top and behind the men to own places
- 9– Set | cross ; set | cross
- **17–** Set | cross RH ; chase clw round top to places (3,2,1)
- **25-40** 1½Reel3 on own side (2W starts out and down) {12 bars} ; 1W+2W turn LH 1½ (to 2,1,3)
 - 41– stand

while{48}

1- 1M+2M+3M stand

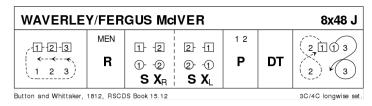
9-48 the M repeat the W's movements in mirror image 8 bars later, giving RH on [19-20].-On [28] the M pass just below their P who is 4 bars into the reel, and face up .

FUGAL FERGUS 8x48 J								
	(1-2-3)	SX	D 3	1+₽ SX 1-2		! \	->> -@-③ S X ·2-3	
3	1-2-3 1∕2∕3∕ ↔		; –		-		T _{R1¹₂}	
below partner 1-2-3	***	321	1	2 I	3 4	2 D	(1)-(2) ongwise si	

18 WAVERLEY J48 · 3/4L

Button and Whittaker: RSCDS XV 12 · Crib: Eric Ferguson's E-cribs · Diagram: Keith Rose's Diagrams

- 1– 1W followed by 2W+3W chase cclw behind 1M+2M+3M to places
- 9– 1M followed by 2M+3M repeat clw round the W
- 17– 1c facing 2c set | change place RH; set | change place LH ready for

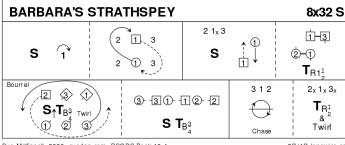


- 25– 1c+2c Poussette, 1c finish BtoB in the middle facing own side for
- DTr, 1c finish facing W side NHJ 1W above 1M 33–
- 1c dance out between 2W & 3W, 1W casts up and 1M casts down, meet in the middle ; cast as 41before, between 2M & 3M, finish in 2pl

19 **BARBARA'S STRATHSPEY** S32 · 3/4L

Sue McKinnell: RSCDS XLVI 4 · Crib: Eric Ferguson's E-cribs · Diagram: Keith Rose's Diagrams

- 1-1c set | cast (2c up) ; ½ Fig8 L (2,1x,3)
- All set | 1c cross Rsh ; 1c+3cnr turn 9-RH 1¹/₂ (to 1,2,3 on M side, 2,3,1 on W side)
- 17– 3C Bourrel: 2W+3M chase cclw half round to midline while {4} 1M+3W & 2M+1W set adv | turn BH ³/₄ and pivot R, all facing P on midline (3,1,2); All set | All C turn BH ³/₄ to sidelines
- All chase clw 1/2 round ; all turn P RH 1/2 25– and twirl R to (2,1,3)



Sue McKinnell, 2006, suedan.com, RSCDS Book 46.4

3C/4C longwise set.

THE REEL OF THE 51ST DIVISION R32 · 3/4L 20

James Edward McCartney Atkinson: RSCDS XIII 10 · Crib: Eric Ferguson's E-cribs · Diagram: Keith Rose's Diagrams

- 1c set | cast off two places (2c up) and 1lead up to 1cnrs
- 9-1c set to 1cnr | turn 1cnr RH and join LH in the middle ; BiL | turn 11/4 LH to 2cnrs
- Repeat with 2cnrs | cross to (2,1,3) 17–
- 2c+1c+3c circle6 and back. 25–

THE REEL OF THE 51st DIVISION						
S 2 1	S T _R B T _{L14}	ST _R BT _L	2 1 3 6			
Jimmy Atkinson & Peter Oliver,	mmy Atkinson & Peter Oliver, 1940, RSCDS Book 13.10 3C/4C longwise set.					

BRUNCH 21

22 THE HOLLIN BUSS J32 · 2/4L

RSCDS XXIV 8 · Crib: Eric Ferguson's E-cribs · Diagram: Keith Rose's Diagrams

- 1- 1c+2c A&R ; Turn RH ½ into | ½ RHA (2,1)
- 9- 2c+1c A&R ; Turn LH ½ into | ½ LHA (1,2)
- 17– 1c (BHJ) slip down the middle and up
- **25–** 1c set | cast off (2c up) ; 2c+1c turn RH

23 THE SHORES OF SOLWAY S32 · 3/4L

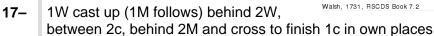
Roy Goldring: 10 Social Dances · Crib: Eric Ferguson's E-cribs · Diagram: Keith Rose's Diagrams

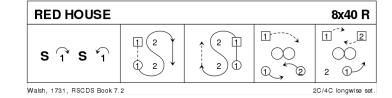
- **1–** 1c long cast to 3pl (2c+3c up) ; 2c repeat (3,1,2)
- 9- 3c+1c+2c The Knot, 1c face 1cnr
- 17– 1c set to 1cnr | dance round P Rsh ; set to 2cnr | dance round P to (2,1,3)
- **25–** Circle6 and back (2,1,3)

24 RED HOUSE R40 · 2/4L

Playford: RSCDS VII 2 · Crib: Eric Ferguson's E-cribs · Diagram: Keith Rose's Diagrams

- 1- 1c set and cast off one ; set and cast back
- 9- 1M cast off (1W follows) behind 2M, between 2c, behind 2W and cross to finish below 2M/2W



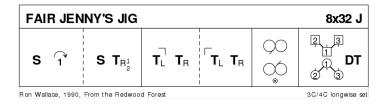


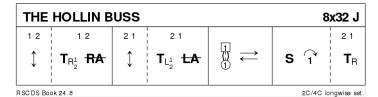
- 25- 1c+2M Reel3 on M sideline (1M & 2M begin Lsh, 1W entering below them ; 1M+2M end in exchanged places, 1W in own place
- **33–** 1c+2W Reel3 on W sideline (1W & 2W begin Rsh, 1M entering below them, finish (2,1)

25 FAIR JENNY'S JIG J32 · 3/4L

Ron Wallace: From the Redwood Forest · Crib: Eric Ferguson's E-cribs · Diagram: Keith Rose's Diagrams

- 1- 1c set | cast off one (2c up) ; set | turn RH ½ to face 1cnrs
- 9- Turn 1cnr LH | P RH ; 2cnr LH | P RH to 2pl facing out.
- **17–** Reels3 on own sides, 1c Rsh to 3cnr, ending BtoB in the centre for
- **25–** 2c+1c+3c DTr.





 THE SHORES OF SOLWAY
 8x32 S

 1
 2
 3 1 2

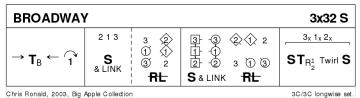
 2
 2
 KNOT
 S

 For Goldring, 10 Sodal Dances
 3C/4C longwise set

26 BROADWAY S32 · 3/3L

Chris Ronald: The Sunday Class Dance Book 2 · Crib: Eric Ferguson's E-cribs · Diagram: Keith Rose's Diagrams

- 1-- 1c dance down | turn BH ; dance up and cast to 2pl (2c up) (2,1,3)
- **9--** S&Link3 into lines across ; Half Diag R&L to the L (in each line only the middle and RH persons dance)

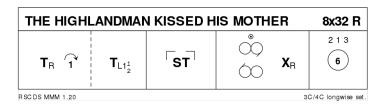


- 17-- S&Link3 to sidelines; Half Diag R&L to the L (in each line only the middle and RH persons dance) (3x,1x,2x)
- **25--** All set | All turn P $\frac{1}{2}$ and twirl to sideline | All set

27 THE HIGHLANDMAN KISSED HIS MOTHER R32 · 3/4L

Miss Milligan's Miscellany of Scottish Country Dances · Crib: Eric Ferguson's E-cribs · Diagram: Keith Rose's Diagrams

- 1- 1c turn RH | cast off (2c up) ; turn LH 1½ to face 1cnrs
- **9–** 1c set to and turn corners, finish facing 1cnrs
- 17- Reels3{6} with corners, Lsh to 1cnr | 1c cross own side
- 25– 2c+1c+3c circle6 and back

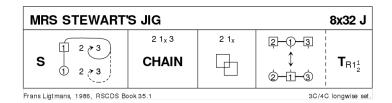


28 BREAK

29 MRS STEWART'S JIG J32 · 3/4L

Frans Ligtmans: RSCDS XXXV 1 · Crib: Eric Ferguson's E-cribs · Diagram: Keith Rose's Diagrams

- 1c set | 1W casts, 1M following, round 3W, 1W dances up round 3M and 1M dances up the middle, 1c face 3c (2c up on 7-8) (2,1x,3)
- **9–** 2c+1c+3c G-Chain (2c cross), 2M+1M finish facing out
- **17–** 2c+1c L-Chain
- **25–** 2c+1c+3c A&R ; 1c turn RH 1½ to (2,1,3)

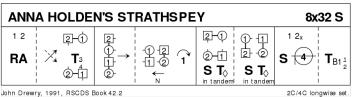


30 **ANNA HOLDEN'S STRATHSPEY**

S32 · 2/4L

John Drewry: RSCDS XLII 2 · Crib: Eric Ferguson's E-cribs · Diagram: Keith Rose's Diagrams

- 1– 1c+2c RHA (2c face out) ; 1c cross down, while{2} 2c cast up | 1M+2W & 2M+1W Turn ³/₄ easy hand to line4 across facing down (1c between 2c)
- 9-All dance down, on [12] 1c turns in and 2c meets, all NHJ ; 1c+2c dance up |



- 1c cast off to 2plx, while {2} 2c dance to 1pl (loop is usual)
- All set | »petronella in tandem« ; repeat (to 1,2x) 17-
- All set | 1/2 Circle4 Left ; 1c turn BH 11/2 to 2pl. 25–

R32 · 4/4L 31 WICKED WILLY

Harry C Ways: Bicentennial Book plus Seven SCD · Crib: Eric Ferguson's E-cribs · Diagram: Keith Rose's Diagrams

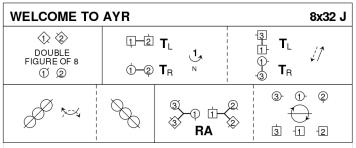
- 1c+4c cross RH and cast in (2c+3c 1– step out), 1/2 Fig8 outwards, finish all BtoB in the centre facing nearest cnr
- 9-1c+4c double »Hello&Goodbye«setting, finish opposite the diagonally opposite corner
- 17– 1c+4c turn this cnr RH ; LHA in the middle to sides (to 2,4x,1x,3)
- 1c+3c ½R&L ; 4c+3c ½R&L (to 25– 2,3,4,1)

WICKED WILLY					4x32 R
$\begin{array}{c c} & & & \\ & & & & \\ & & & & \\ & & & & \\ & & & & \\ & & & & \\ & & & & \\ & & & & \\ & & & & \\ & & & & \\ & & & & \\ & & & & \\ & & & &$		(i) (i)		2 4 1 5 2 (1	
\$ 2 A	V	3	4 _x 1 _x	1 _x 3	4 _x 3 _x
			LA	RL	RL
2 S 3 2 1	3 ② T R	3			1
Harry Ways, 1971, Bicentennial Book				4C/4C	longwise set

WELCOME TO AYR J32 · 3/4L 32

Jill Hendricksen/Kathy Stewart: RSCDS XLVII 8 · Crib: Eric Ferguson's E-cribs · Diagram: Keith Rose's Diagrams

- 1– 1c+2c DblFig8, 1c crossing down to start, at end 2c face out
- 9– 1c+2c turn EH 1¹/₄ on side (2c to 1pl) and 1c face down NHJ; 1c dance down and turn 3c EH, 3c finish in 3pl and 1c facing 1cnr
- 17– 1c+1cnrs ½ diag. Reel4 and pass Rsh ; repeat with 2cnrs, 1c finish on midline Lsh to Lsh facing own side
- 25-3c+1M & 1W+2c RHA (3x,1x,2x) ; All chase clw $\frac{1}{2}$ round (2,1,3)



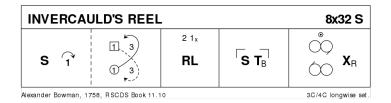
Jill Hendricksen & Kathy Stewart, RSCDS Book 47.8

3C/4C longwise set

33 INVERCAULD'S REEL S32 · 3/4L

Alexander Bowman: RSCDS XI 10 · Crib: Eric Ferguson's E-cribs · Diagram: Keith Rose's Diagrams

- 1- 1c set | cast off (2c up) ; cross down between 3c and cast up to 2plx
- 9– 2c+1c R&L, 1c finish facing 1cnr
- **17–** 1c set to and turn corners, finish between cnrs
- 25- Reels3{6} on the sides (Lsh to 1cnrs) | 1c cross (to 2,1,3)



34 THE DEIL AMANG THE TAILORS R32

R32 · 3/4L

RSCDS XIV 7 · Crib: Eric Ferguson's E-cribs · Diagram: Keith Rose's Diagrams

- 1- 1c+2c set, ½ RHA ; set, ½ LHA
- **9–** 1c lead down the middle and up, 2c step in for
- 17– 1c+2c Allemande
- **25–** 2c+1c+3c circle6 and back.

THE DEIL A	THE DEIL AMANG THE TAILORS 8x32 R						
1 2	2 _x 1 _x		1 2	213			
S RA	s la		Α	6			
Davies Collection, RSCD	avies Collection, RSCDS Book 14.7 3C/4C						